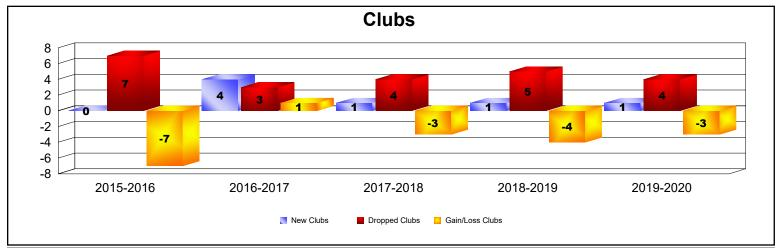
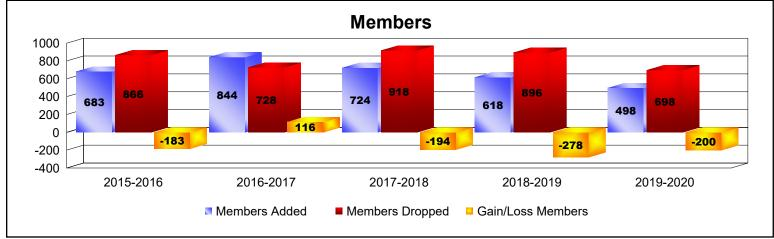
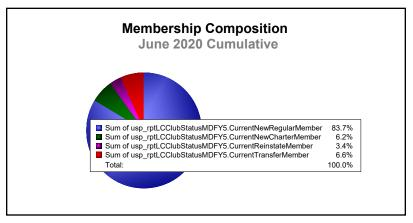
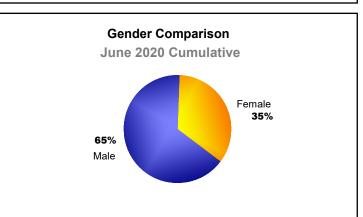
## **Multiple District 33**

Year	New Clubs	Dropped Clubs	Gain/ Loss Clubs	New Members	Charter Members	Reinstate Members	Transfer Members	Total Member Added	Total Members Dropped	Gain/ Loss Members
2015-2016	0	7	-7	613	11	24	35	683	866	-183
2016-2017	4	3	1	643	115	49	37	844	728	116
2017-2018	1	4	-3	623	28	35	38	724	918	-194
2018-2019	1	5	-4	535	28	28	27	618	896	-278
2019-2020	1	4	-3	417	31	17	33	498	698	-200
Average	1	5	-3	566	43	31	34	673	821	-148









MBR0065 Page 1 of 1 9/9/2020 2:55:58AM